

WARNING: NO PORTION OF THIS MANUAL MAY BE REPRODUCED IN ANY SHAPE OR FORM WITHOUT THE WRITTEN APPROVAL OF GRIZZLY INDUSTRIAL, INC. #TJ10001 PRINTED IN CHINA





Figure 1. T10002 4 Shelf Unit & T10003 5 Shelf Unit.

T10002 Specifications

Overall Size	48½"W x 19½"D x 60"T
Shelf Size	
Number of Shelves	

T10003 Specifications

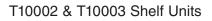
Overall Size	. 48½"W x 19½"D x 70"T
Shelf Size	48"W x 19"D
Number of Shelves	

Inventory		Qty: T1002	T1003
Α.	48" Shelf Support		10
В.	19" Shelf Support	8	10
С.	Vertical Rail	4	4
D.	Shelf	4	5

Assembly

After unpacking your shelving unit, inventory the parts. You will need a large bench or open floor area to assemble the shelves.

 Begin by attaching a 48" shelf support to the bottom of two vertical rails as shown in Figure 2. This is done by inserting the two Tshaped circular pins, at both ends of all shelf supports, into the keyhole shaped slots on the rails and sliding them down into place.



MODEL T10002 & T10003 SHELF UNITS INSTRUCTION SHEET

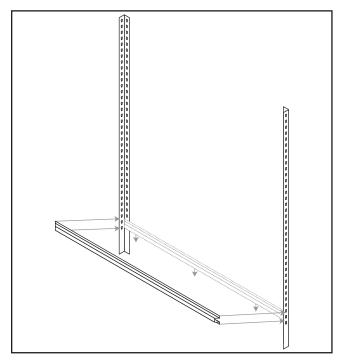
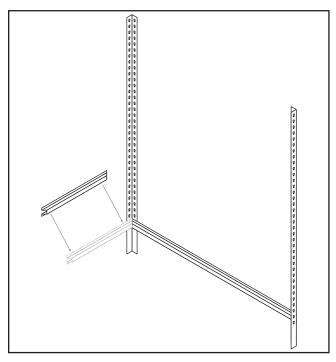
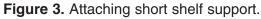


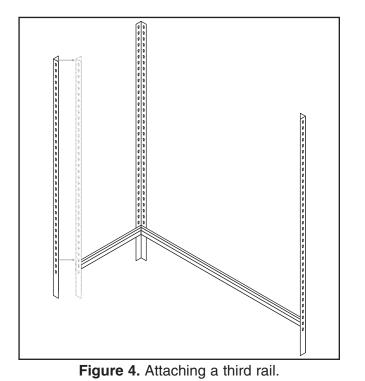
Figure 2. Attaching long shelf support.

2. Next, attach a 19" shelf support to the adjacent slots on the rail as shown in **Figure 3**.





3. Now attach a third vertical rail to the opposite side of the 19" shelf support installed in Step 2, as shown in Figure 4.



4. Repeat **Steps 2** and **3** for the opposite side.

5. Attach a fourth 48" shelf support as shown in

6. Repeat this process for the remaining shelf supports, placing them at the desired height, making sure that the shelf supports for a given shelf are all at the same height (Figure 6).



Figure 6. Repeating steps 1-5.

7. Finally, place the shelves on the shelf supports from the bottom up as shown in Figure 7.

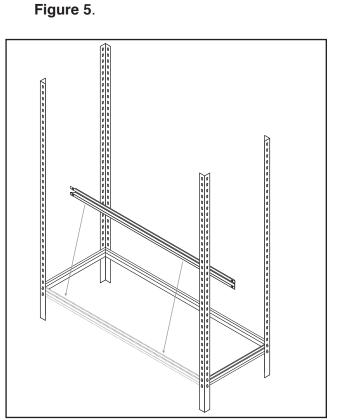


Figure 5. Attaching fourth shelf support.

Q

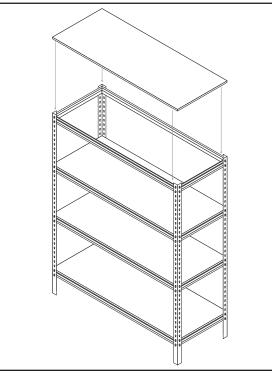
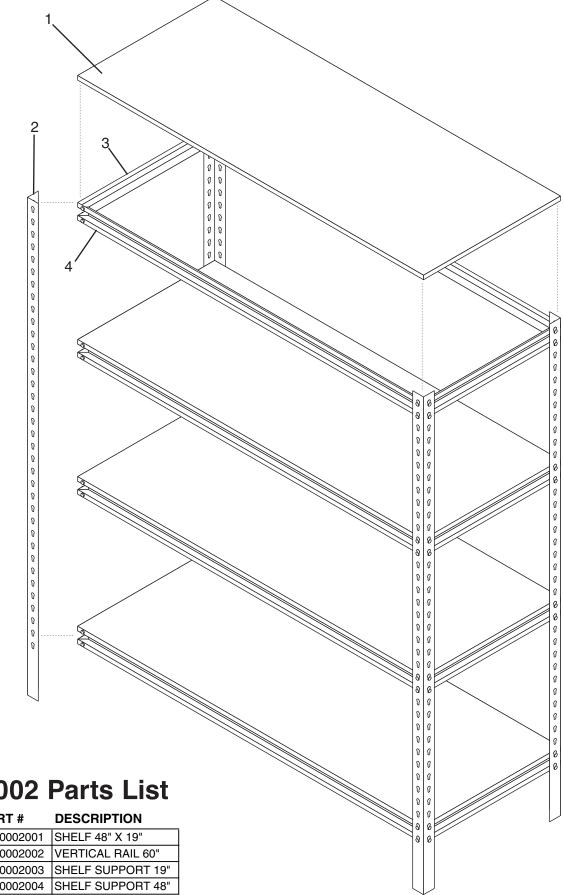


Figure 7. Placing the shelves

If you need help with your new item, call our Tech Support at: (570) 546-9663.



T10002 Parts List

RE	F PART #	DESCRIPTION
1	PT10002001	SHELF 48" X 19"
2	PT10002002	VERTICAL RAIL 60"
3	PT10002003	SHELF SUPPORT 19"
4	PT10002004	SHELF SUPPORT 48"

T10002 & T10003 Shelf Units



